

## **AIR HOSE REELS**

## **Robust Construction:**


All steel construction, dual arm mounting with stamped reinforcing ribs, powder coat finish


## **Versatile Mounting:**

Adjustable guide arm, hose reel can be installed on wall or ceiling

## Specs:

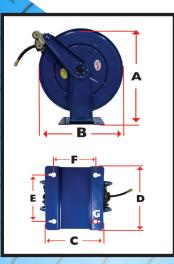
- -8 positions ratchet gear locks hose when pulled out of reel
- -Spring return drive, automatically rewinds the hose
- -Premium quality, Made in Germany rubber air hose, 300 psi rated





PART #	HOSE I.D.	HOSE LENGTH	HOSE END NPT	INLET SIZE NPT	WEIGHT	
R-03050	3/8"	50FT	1/4 MALE	1/2 FEMALE	<b>36 LBS</b>	
R-03075	3/8"	75FT	1/4 MALE	1/2 FEMALE	45 LBS	
R-05050	1/2"	50FT	1/2 MALE	1/2 FEMALE	52 LBS	

PART #	Α	В	С	D	E	F	<b>G</b> (Hole Ø)
R-03050	20.00"	17.50"	8.75"	5.75"	4.50"	7.50"	.50"
R-03075	22.00"	20.00"	11.63"	7.00"	5.25"	10.00"	.50"
R-05050	22.00"	20.00"	11.63"	7.00"	9.75"	9.75"	.50"



PART #	HOSE I		OSE NGTH	HOSE END NPT		INLET	WEIGHT		
R-05100	1/2	10	00FT 1/2 MALE		LE 1/2	1/2 FEMALE		82 LBS	
. 0.	0.	0.	0.	1				11	
PART #	Α	В	C	D	Ε	F	G	(Hole Ø)	
R-05100	23.00"	22.00"	10.75"	11.75"	8.63"	7.63"		.75"	ľ

09-2018

Specialties LLC Auburndale, Wisconsin -800-954-3310 • www.rapidairproducts.com

gineered