
# 2 Pack-6 x 6 L-Shape Typical Workstation



## List Price: \$6,590.50/Station

2 Stations (as shown)



#### **Station Specifications**

**System Type:** Segmented Systems

**Power:** Base Power Entry, 2 Receptacles/ Station, Powered Spine

Panel Types:

Panel System

Panel Height(s):

Monolithic Non-tackable 53" & 39" & Partial Glazed

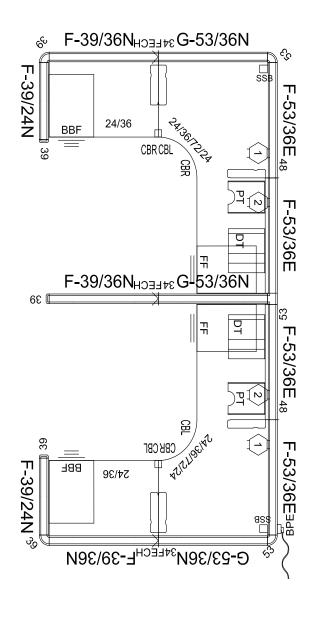
Accessories:

Storage: BBF Pedestal,

Paper Management

FF Pedestal

**Size:** 6' x 6'



Qty	Part Number	Part Description	List	Ext List
2	FCP3924N	Panel, Fabric Covered, 24"W x 39"H, Non- Powered	\$314	\$628
3	FCP3936N	Panel, Fabric Covered, 36"W x 39"H, Non- Powered	\$390	\$1,170
4	FCP5336E	Panel, Fabric Covered, 36"W x 53"H, Powered	\$581	\$2,324
3	FCPGP5336N	Panel, Fabric Covered/Partial Glass, 36"W x 53"H, Non- Powered	\$687	\$2,061
2	2WCP39	2 Way Connector-90 Degrees, 39H	\$108	\$216
3	FE39	Finished End, 39H	\$51	\$153
3	COH39	Change of Height Kit, 39"H Lower panel height	\$107	\$321
2	DR53	Draw Rod, For 53H Panel	\$18	\$36
2	2WCP53	2 Way Connector-90 Degrees, 53H	\$126	\$252
1	3WCP53	3 Way Connector-90 Degrees, 53H	\$194	\$194
1	BPE	Base Power Entry, Angle Elbow	\$291	\$291
2	RECP4.I	Receptacle-Line I	\$29	\$58
2	RECP4.II	Receptacle-Line II		\$58
1	CPK.1	Power Pass Thru		\$75
2	RWS2436	Worksurface, PVC Edge, 24"D x 36"W		\$532
1	CORWS24367224	Ext Corner Worksurface, PVC Edge, 24"D x 36"W x 72"L x 24"Ext. D	\$791	\$791
1	CORWS24723624	Ext Corner Worksurface, PVC Edge, 24"D x 72"W x 36"L x 24"Ext. D	\$791	\$791
2	TIE	Tie Plate	\$16	\$32
3	CANT18	Cantilever-Pair, for 24"D WS	\$126	\$378
1	HM SSB	Side Support Bracket-Pair	\$52	\$52
2	TB36	Tool Bar, 36W, Black	\$95	\$190
2	FPT	Flat Paper Tray, Black, 10"W x 12"D x 3"H	\$78	\$156
2	VTT	Vertical Triple Tray, Black, 12"W x 12"D x 11"H	\$95	\$190
2	FPEDSQP.BBF-MET	Support Pedestal, Value, Box/Box/File, 20" D w/Lock-No Top, 27"H x 15"W x 20"D		\$1,116
2	FPEDSQP.FF-MET	Support Pedestal, Value, File/File, 20" D w/Lock-No Top, 27"H x 15"W x 20"D	\$558	\$1,116
		Grand Total	\$13,181	

# 2 Pack-6 x 6 L-Shape Typical Workstation

# List Price: \$4,501.50/Station

2 Stations (as shown)





#### **Station Specifications**

**System Type:** Panel Height(s): 53"

Segmented Systems

Panel System **Accessories:** Paper

Management, Pencil

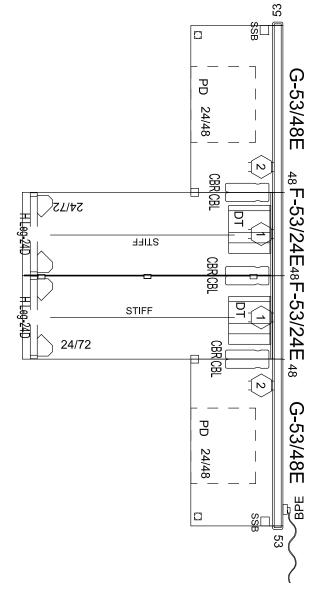
Panel Types: Drawer

Monolithic Non-tackable

& Partial Glazed **Power:** Base Power

Entry, 2 Receptacles/

Size: 6' x 6' Station, Powered Spine




Qty	Part Number	Part Description	List	Ext List
2	FCP5324E	Panel, Fabric Covered, 24"W x 53"H, Powered	\$468	\$936
2	FCPGP5348E	Panel, Fabric Covered/Partial Glass, 48"W x 53"H, Powered	\$919	\$1,838
3	DR53	Draw Rod, For 53H Panel	\$18	\$54
2	FE53	Finished End, 53H	\$56	\$112
1	BPE	Base Power Entry, Angle Elbow	\$291	\$291
2	RECP4.I	Receptacle-Line I	\$29	\$58
2	RECP4.II	Receptacle-Line II	\$29	\$58
2	RWS2448	Worksurface, PVC Edge, 24"D x 48"W	\$351	\$702
2	RWS2472	Worksurface, PVC Edge, 24"D x 72"W	\$505	\$1,010
2	TIE	Tie Plate	\$16	\$32
2	B9114	Stiffener Bar	\$105	\$210
3	CANT18	Cantilever-Pair, for 24"D WS	\$126	\$378
1	HM SSB	Side Support Bracket-Pair	\$52	\$52
2	2514	Peninsula Square Leg 2" Diameter	\$281	\$562
2	2254	Metal Rectangular H Leg-24" W	\$496	\$992
1	TB48	Tool Bar, 48W, Black	\$106	\$106
2	VTT	Vertical Triple Tray, Black, 12"W x 12"D x 11"H	\$95	\$190
2	NFC 7657 889	Personal Drawer (Metal) 18"W x 17.25"D x 2.125"H	\$293 \$586	
1	ACR 1172	Acrylic Privacy Screen, 71"W x 12.5"H, Frosted	\$836 \$836	
		Grand Total		\$9,003

# 2 Pack-6 x 8 L-Shape Typical Workstation



#### List Price: \$8,646/Station

2 Stations (as shown)



#### **Station Specifications**

System Type: Segmented Systems

Panel System

Power: Base Power Entry, 2 Receptacles/Station, Powered Spine

Panel Types:

Monolithic Non-tackable &

Panel Height(s): 39", 53" & 67"

Partial Glazed

Storage: BBF Pedestal &

FF Pedestal

**Accessories:** Paper Management, Tackboard

**Size**: 6' x 8'

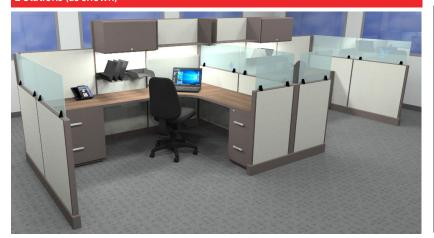
68 F-39/24N 39F-39/24N 14X24-FR 14X24-FR	### ##################################	N9E/68 - 1 38W 16/48B - 1 1 DT PT	F-53/48E <sub>HO∃J</sub> 48 F-67/48E
UK 2011		P P	F-53/48E 3d8

Qty	Part Number	Part Description	List	Ext List
2	FCP3924N	Panel, Fabric Covered, 24"W x 39"H, Non- Powered	\$314	\$628
3	FCP5336N	Panel, Fabric Covered, 36"W x 53"H, Non- Powered	\$453	\$1,359
3	FCPGP6736N	Panel, Fabric Covered/Partial Glass, 36"W x 67H, Non-Powered	\$749	\$2,247
4	FCPGP6748E	Panel, Fabric Covered/Partial Glass, 48"W x 67"H, Powered	\$984	\$3,936
2	FG1424-F	Frameless Glass, For 24"W panels, 23.25"W x 14"H, Frosted	\$425	\$850
2	FE39	inished End, 39H		\$102
2	FECH	Finished End-Change of Height	\$19	\$38
1	3WCP53	3 Way Connector-90 Degrees, 53H	\$194	\$194
2	FE53	Finished End, 53H	\$56	\$112
3	COH53	Change of Height Kit, 53"H Lower panel height	\$123	\$369
2	DR67	Draw Rod, For 67H Panel	\$18	\$36
2	2WCP67	2 Way Connector-90 Degrees, 67H	\$137	\$274
1	3WCP67	3 Way Connector-90 Degrees, 67H	\$213	\$213
1	BPE	Base Power Entry, Angle Elbow		\$291
2	RECP4.I	Receptacle-Line I		\$58
2	RECP4.II	Receptacle-Line II	\$29	\$58
1	CPK.1	Power Pass Through	\$75	\$75
2	RWS2448	Worksurface, PVC Edge, 24"D x 48"W	\$351	\$702
1	CORWS24487224	Ext Corner Worksurface, PVC Edge, 24*D x 48*W x 72*L x 24*Ext. D	\$1,043	\$1,043
1	CORWS24724824	Ext Corner Worksurface, PVC Edge, 24"D x 72"W x 48"L x 24"Ext. D	\$1,043	\$1,043
2	TIE	Tie Plate	\$16	\$32
3	CANT18	Cantilever-Pair, for 24"D WS	\$126	\$378
1	HM SSB	Side Support Bracket-Pair	\$52	\$52
2	TB1848	Tackboard, 18"H x 48"W	\$206	\$412
2	TB48	Tool Bar, 48W, Black	\$106	\$212
2	FPT	Flat Paper Tray, Black, 10"W x 12"D x 3"H	\$78	\$156
2	VTT	Vertical Triple Tray, Black, 12"W x 12"D x 11"H	\$95	\$190
2	FPEDSQP.BBF-MET	Support Pedestal, Value, Box/Box/File, 20" D w/Lock-No Top, 27"H x 15"W x 20"D	\$558	\$1,116
2	FPEDSQP.FF-MET	Support Pedestal, Value, File/File, 20" D w/Lock-No Top, 27"H x 15"W x 20"D	\$558	\$1,116
		Grand Total	\$1	7,292

# 2 Pack-6 x 8.5 L-Shape Typical Workstation

#### List Price: \$11,111/Station

2 Stations (as shown)





#### **Station Specifications**

**System Type:** Segmented Systems

Panel System

**Panel Types:** 

Monolithic Non-tackable

**Storage:** FF Pedestal, 30W Lateral File, 30W Overhead Bin

& 36W Full Height Shelf

**Power:** Base Power Entry, 2 Receptacles/Station, Powered

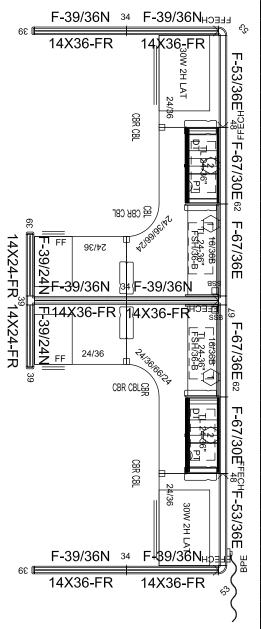
Spine

Panel Height(s):

39", 53" & 67"

**Accessories:** Paper Management, Tackboard

**Size:** 6' x 8'-6"



Qty	Part Number	Part Description	List	Ext List
2	FCP3924N	Panel, Fabric Covered, 24"W x 39"H, Non- Powered	\$314	\$628
6	FCP3936N	Panel, Fabric Covered, 36"W x 39"H, Non- Powered	\$390	\$2,340
2	FCP5336E	Panel, Fabric Covered, 36"W x 53"H, Powered	\$581	\$1,162
2	FCP6730E	Panel, Fabric Covered, 30"W x 67"H, Powered	\$573	\$1,146
2	FCP6736E	Panel, Fabric Covered, 36"W x 67"H, Powered	\$643	\$1,286
2	FG1424-F	Frameless Glass, For 24"W panels, 23.25"W x 14"H, Frosted	\$425	\$850
6	FG1436-F	Frameless Glass, For 36"W panels, 35.25"W x 14"H, Frosted	\$560	\$3,360
3	DR39	Draw Rod, For 39H Panel	\$17	\$51
1	3WCP39	3 Way Connector-90 Degrees, 39H	\$171	\$171
4	FE39	Finished End, 39H	\$51	\$204
3	FECH	Finished End-Change of Height	\$19	\$57
2	2WCP53	2 Way Connector-90 Degrees, 53H	\$126	\$252
2	COH53	Change of Height Kit, 53"H Lower panel height	\$123	\$246
2	COH-A-TP.LP	Specify taller panel height (67), then lower panel height (53)	\$145	\$290
2	DR67	Draw Rod, For 67H Panel	\$18	\$36
1	3WCP67	3 Way Connector-90 Degrees, 67H		\$213
1	BPE	Base Power Entry, Angle Elbow	\$291	\$291
2	RECP4.I	Receptacle-Line I, Shared ground and neutral	\$29	\$58
2	RECP4.II	Receptacle-Line II, Shared ground and neutral	\$29	\$58
1	CPK.1	Power Pass Thru	\$75	\$75
4	RWS2436	Worksurface, PVC Edge, 24"D x 36"W	\$266	\$1,064
1	CORWS24366624	Ext Corner Worksurface, PVC Edge, 24"D x 36"W x 66"L x 24"Ext. D	\$693	\$693
1	CORWS24663624	Ext Corner Worksurface, PVC Edge, 24"D x 66"W x 36"L x 24"Ext. D	\$693	\$693
4	TIE	Tie Plate	\$16	\$64
5	CANT18	Cantilever-Pair, for 24"D WS	\$126	\$630
1	HM SSB	Side Support Bracket-Pair	\$52	\$52
4	LED.20	LED Tasklight 20"W for bins, hutches & shelves 24" and wider	\$221	\$884
2	TB1636	Tackboard, 15.5"H x 36"W	\$168	\$336
2	TB30	Tool Bar, 30W, Black	\$89	\$178
2	FPT	Flat Paper Tray, Black, 10"W x 12"D x 3"H	\$78	\$156
2	VTT	Vertical Triple Tray, Black, 12"W x 12"D x 11"H	\$95	\$190
2	LPFU1330	Value Bin, Locking, Painted Flipper Door Unit-30W, 15.5"H x 30"W x 12.5"D	\$376	\$752
2	FHS1336	Value Full Height Shelf, 15.5"H x 36"W x 12.5"D	\$180	\$360
2	FPEDSQP.FF-MET	Support Pedestal, Value, File/File, 20" D w/Lock-No Top, 27"H x 15"W x 20"D	\$558	\$1,116
2	FLFSQP-2-30-MET	2 Drawer Lateral File, Value, 27"H x 30"W x 20"D	\$1,140	\$2,280
		Grand Total	\$2	22,222

# 2 Pack-8 x 8 L-Shape Typical Workstation

## List Price: \$10,373/Station

2 Stations (as shown)





#### Station Specifications

**System Type:**Segmented Systems
Panel System

**Power:** Base Power Entry, 2 Receptacles/ Station, Powered Spine

Panel Types:

Monolithic Son-tackable & Partial

Glazed

Storage: Overhead Bin, Full Height Shelf, BBF Pedestal, 36W Lateral File Panel Height(s): 53" & 67"

Accessories:

Tackboard, Paper Management, LED Tasklights

**Size:** 8' x 8'

£2 £3	C-23/48N	87	C-23/48N	FECH 48
es es				F-67/4
ES G-53/24N	TAJ HS W36W 2H LAT 84/45	CBB	48W FULL SHELF	F-67/48E &
G-53/24N <sup>53</sup> G-53/24N	N8t/ES-5 36W 2H LAT 24/48 CBR	CBL		62 F-67/48
<b>1</b> 9 23	C-63/48N	81⁄	" "  -	A LECH

Qty	Part Number	Part Description	List	Ext List
4	FCP6748E	Panel, Fabric Covered, 48"W x 67"H, Powered	\$714	\$2,856
2	FCPGP5324N	Panel, Fabric Covered/Partial Glass, 24'W x 53"H, Non- Powered	\$522	\$1,044
6	FCPGP5348N	Panel, Fabric Covered/Partial Glass, 48"W x 53"H, Non- Powered	\$792	\$4,752
3	DR53	Draw Rod, For 53H Panel	\$18	\$54
1	3WCP53	3 Way Connector-90 Degrees, 53H	\$194	\$194
4	FE53	Finished End, 53H	\$56	\$224
3	FECH	ished End Change of Height		\$57
2	DR67	Draw Rod, For 67H Panel	\$18	\$36
2	2WCP67	2 Way Connector-90 Degrees, 67H	\$137	\$274
1	3WCP67	3 Way Connector-90 Degrees, 67H	\$213	\$213
1	BPE	Base Power Entry, Angle Elbow	\$291	\$291
2	RECP4.I	Receptacle-Line I	\$29	\$58
2	RECP4.II	Receptacle-Line II		\$58
1	CPK.1	Power Pass Thru		\$75
2	RWS2442	Vorksurface, PVC Edge, 24"D x 42"W		\$684
2	RWS2448	Vorksurface, PVC Edge, 24"D x 48"W		\$702
2	CORWS2448-G	Corner Worksurface, PVC Edge, 24"D x 48"W	\$707	\$1,414
4	TIE	Tie Plate	\$16	\$64
4	CANT18	Cantilever-Pair, for 24"D WS	\$126	\$504
1	HM SSB	Side Support Bracket-Pair	\$52	\$52
4	LED.38	LED Tasklight 38"W for bins, hutches & shelves 36" and wider	\$242	\$968
2	TB1648	Tackboard, 15.5"H x 48"W	\$187	\$374
2	TB48	Tool Bar, 48W, Black	\$106	\$212
2	FPT	Flat Paper Tray, Black, 10"W x 12"D x 3"H	\$78	\$156
2	VTT	Vertical Triple Tray, Black, 12"W x 12"D x 11"H	\$95	\$190
2	LPFU1348	Value Bin, Locking, Painted Flipper Door Unit-48W, 15.5"H x 48"W x 12.5"D	\$477	\$954
2	FHS1348	Value Full Height Shelf, 15.5"H x 48"W x 12.5"D		\$402
2	FPEDSQP.BBF-MET	Support Pedestal, Value, Box/Box/File, 20" D w/Lock-No Top, 27"H x 15"W x 20"D	\$558	\$1,116
2	FLFSQP-2-36-MET	2 Drawer Lateral File, Value, 27"H x 36"W x 20"D	\$1,384	\$2,768
		Grand Total	\$20	,746

# 2 Pack-6x8 U-Shape Typical Workstation



## List Price: \$8,940/Station

2 Stations (as shown)



#### **Station Specifications**

System Type: Power: For Segmented Systems 2 Recepta

Panel System

Panel Types:

Monolithic Non-tackable

**Storage:** Overhead Bin,

**BBF** Pedestals

**Power:** Base Power Entry, 2 Receptacles/Station,

**Powered Spine** 

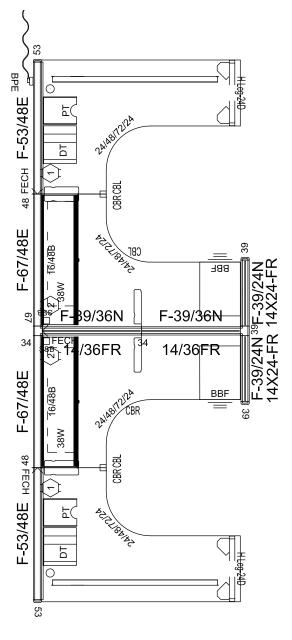
Panel Height(s):

39", 53" & 67"

**Accessories:** Tackboard, Paper Management, LED

Tasklights

**Size:** 6' x 8'



Qty	Part Number	Part Description	List	Ext List
2	FCP3924N	Panel, Fabric Covered, 24"W x 39"H, Non- Powered	\$314	\$628
2	FCP3936N	Panel, Fabric Covered, 36"W x 39"H, Non- Powered	\$390	\$780
2	FCP5348E	Panel, Fabric Covered, 48"W x 53"H, Powered	\$650	\$1,300
2	FCP6748E	Panel, Fabric Covered, 48"W x 67"H, Powered	\$714	\$1,428
2	FG1424-F	Frameless Glass, For 24"W panels, 23.25"W x 14"H, Frosted	\$425	\$850
2	FG1436-F	Frameless Glass, For 36"W panels, 35.25"W x 14"H, Frosted	\$560	\$1,120
1	DR39	Draw Rod, For 39H Panel	\$17	\$17
1	3WCP39	3 Way Connector-90 Degrees, 39H	\$171	\$171
2	FE39	Finished End, 39H	\$51	\$102
1	FECH	Finished End Change of Height	\$19	\$19
2	FE53	Finished End, 53H	\$56	\$112
2	COH53	Change of Height Kit, 53"H Lower panel height	\$123	\$246
2	COH-A-67.53	Specify taller panel height 67H to 53H	\$145	\$290
1	3WCP67	3 Way Connector-90 Degrees, 67H	\$213	\$213
1	BPE	Base Power Entry, Angle Elbow		\$291
2	RECP4.I	Receptacle-Line I		\$58
2	RECP4.II	Receptacle-Line II		\$58
1	CPK.1	Power Pass Thru		\$75
2	CORWS24487224	Ext Corner Worksurface, PVC Edge, 24"D x 48"W x 72"L x 24"Ext. D (1 Left/1 Right)	\$1,043	\$2,086
2	CORWS24724824	Ext Corner Worksurface, PVC Edge, 24"D x 72"W x 48"L x 24"Ext. D (1 Left/1 Right)	\$1,043	\$2,086
2	TIE	Tie Plate	\$16	\$32
3	CANT18	Cantilever-Pair, for 24"D WS	\$126	\$378
1	HM SSB	Side Support Bracket-Pair	\$52	\$52
2	LED.38	LED Tasklight 38"W for bins, hutches & shelves 36" and wider	\$242	\$484
2	MOD6011	Solid Metal Modesty Panel, 60"W x 11"H, For 66"W Surface	\$360	\$720
2	TB1648	Tackboard, 15.5"H x 48"W	\$187	\$374
2	TB48	Tool Bar, 48W, Black	\$106	\$212
2	FPT	Flat Paper Tray, 10"W x 12"D x 3"H	\$78	\$156
2	VTT	Vertical Triple Tray, 12"W x 12"D x 11"H	\$95	\$190
2	LPFU1348	Value Bin, Locking, Painted Flipper Door Unit-48W, 15.5"H x 48"W x 12.5"D	\$477	\$954
2	FPEDSQP.BBF-MET	Support Pedestal, Value, Box/Box/File, 20" D w/Lock-No Top, 27"H x 15"W x 20"D	\$558	\$1,116
2	2254	Metal Rectangular H Leg-24" W	\$496	\$992
2	2000	Straight Leg, 2" Diam	\$145	\$290
		Grand Total	\$17	7,880

# 6 Pack-2 x 6 Typical Workstation

# List Price: \$2,871.33/Station

6 Stations (as shown)





#### **Station Specifications**

System Type: Power: Base Power Segmented Systems Entry, 2 Receptacles/ Panel System Station, Powered Spine

Panel Types:

Panel Height(s): 39"

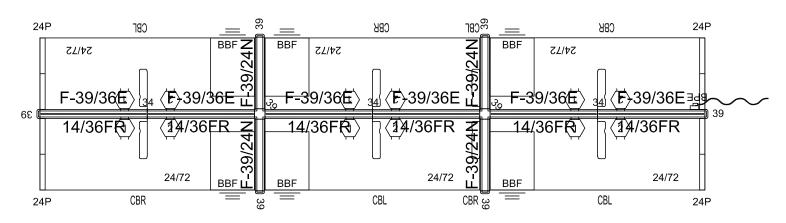
Monolithic

Non-tackable & **Size:** 2' x 6'

Frameless Glass

**Storage:** BBF Pedestal

Qty	Part Number	Part Description		Ext List
4	FCP3924N	Panel, Fabric Covered, 24"W x 39"H, Non- Powered		\$1,256
6	FCP3936E	Panel, Fabric Covered, 36"W x 39"H, Powered		\$3,102
6	FG1436-F	rameless Glass, For 36"W panels, 35.25"W x 14"H, Frosted		\$3,360
3	DR39	Draw Rod, For 39H Panel	\$17	\$51
2	4WCP39	4 Way Connector-90 Degrees, 39H	\$215	\$430
6	FE39	Finished End, 39H	\$51	\$306
1	BPE	Base Power Entry, Angle Elbow	\$291	\$291
6	RECP4.I	Receptacle-Line I	\$29	\$174
6	RECP4.II	Receptacle-Line II	\$29	\$174
2	CPK.1	Power Pass Through	\$75	\$150
6	RWS2472	Worksurface, PVC Edge, 24"D x 72"W	\$505	\$3,030
4	CANT18	Cantilever-Pair, for 24"D WS	\$126	\$504
4	P-LEG24	Desk Height P-Leg 24"D x 27.75"H, Domestic	\$263	\$1,052
6	FPEDSQP.BBF-MET	Support Pedestal, Value, Box/Box/File, 20" D w/Lock-No Top, 27"H x 15"W x 20"D	\$558	\$3,348
		Grand Total		\$17,228



# 2 Pack-6 x 8 Typical Workstation

# List Price: \$7,001.50/Station

2 Stations (as shown)



Qty	Part Number	Part Description	List	Ext List
1	FCP3936N	Panel, Fabric Covered, 36"W x 39"H, Non-Powered	\$390	\$390
1	FCPGP5336N	Panel, Fabric/Partial Glass, 36"W x 53"H, Non-Powered	\$687	\$687
4	FCPGP5348E	Panel, Fabric/Partial Glass, 48"W x 53"H, Powered	\$919	\$3,676
1	FE39	Finished End, 39H	\$51	\$51
1	COH39	Change of Height Kit, 39"H	\$107	\$107
2	DR53	Draw Rod, For 53H Panel	\$18	\$36
1	3WCP53	3 Way Connector 90 Degrees, 53H	\$194	\$194
2	FE53	Finished End, 53H	\$56	\$112
1	BPE	Base Power Entry, Angle Elbow	\$291	\$291
2	RECP4.I	Receptacle-Line I	\$29	\$58
2	RECP4.II	Receptacle-Line II	\$29	\$58
1	CPK.1	Power Pass Thru	\$75	\$75
2	RWS2448	Worksurface, 24"D x 48"W	\$351	\$702
1	CORWS24487224	Ext Corner Worksurface, 24"D x 48"W x 72"L x 24"Ext. D	\$1,043	\$1,043
1	CORWS24724824	Ext Corner Worksurface,24"D x 72"W x 48"L x 24"Ext. D	\$1,043	\$1,043
2	TIE	Tie Plate	\$16	\$32
2	CANT18	Cantilever-Pair, for 24"D WS	\$126	\$252
2	2000	Straight Leg, 2" Diameter	\$145	\$290
2	ACR 1166	Acrylic Modesty Screen, 65"W x 12.5"H, Frosted	\$817	\$1,634
2	FLFSQP-2-30-MET	2 Drawer Lateral File, Value 27"H x 30"W x 20"D	\$1,140	\$2,280
2	2254	Metal Rectangular H Leg-24" W	\$496	\$992
		<b>Grand Total</b>	\$1	4,003



#### **Workstation Specifications**

System Type:

Segmented Systems Panel System

Storage: 30"W, 2 Drawer

Lateral File

Panel Types: Monolithic Power: Base Power Entry, Non-tackable & Partial

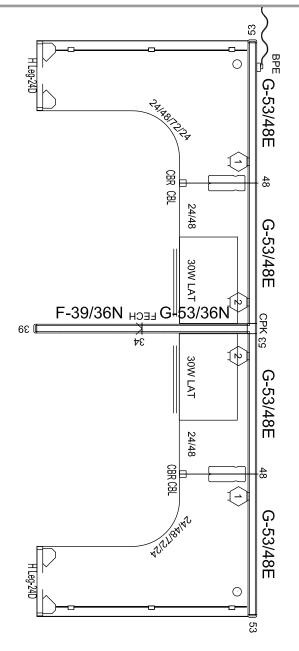
Glazed Non-tackable

2 Receptacles/Station, **Powered Spine** 

**Size:** 6' x 8'

Panel Height(s):

39" & 53"



# 8.5' x 7' DESK SYSTEM TYPICAL

# Segmented SYSTEMS<sub>MFG</sub>

#### List Price: \$16,144 /Station



#### **Station Specifications**

**System Type:** Segmented Systems

Panel System

Panel Types:

Monolithic Non-tackable

**Storage:** 2 Overhead Bins, 1 -2 Drawer Lateral, 1 Cupboard Tasklights

Wardrobe, 1 Credenza

**Power:** Base Power Entry, 2 Receptacles/Station, Powered

Spine

Panel Height(s): 39" & 67"

Accessories: 1 Tackboard, Paper Management, 2 LED

**Size:** 8'-6" x 7'

60 (	14X36 F-39/	6-FR 36E ⅓4 F-6	67/36E <sub>57</sub> F-6	<sup>∃d8</sup> 67/30E ≤	
6E (			TL.20 1	   18/30B    TL.20	F-3
		24/36	<del></del>	24/66	6 <sub>H</sub> F-39/24N 34 F-39/36N 34 F-39/24N
	Y X	CBL	CBRCBL	CBR	₩ 34   Ţ
	CREDENZA			36W 2H LAT	-39/3
	NO			АТ	6N 34
	CUSHION				F-39
				ည် လ	/24N
				( (	∄ 39

Qty	Part Number	Part Description	List	Ext List	
2	FCP3924N	Panel, Fabric Covered, 24"W x 39"H, Non- Powered	\$314	\$628	
1	FCP3936N	Panel, Fabric Covered, 36"W x 39"H, Non- Powered	\$390	\$390	
1	FCP3936E	Panel, Fabric Covered, 36"W x 39"H, Powered	\$517	\$517	
1	FCP6730E	Panel, Fabric Covered, 30"W x 67"H, Powered	\$573	\$573	
1	FCP6736E	Panel, Fabric Covered, 36"W x 67"H, Powered	\$643	\$643	
1	FG0836-F	Frameless Glass, For 36"W panels, 35.25"W x 08"H, Frosted	\$385	\$385	
2	DR39	Draw Rod, For 39H Panel	\$17	\$34	
2	FE39	Finished End, 39H	\$51	\$102	
1	FECH	Finished End-Change of Height	\$19	\$19	
1	COH39	Change of Height Kit	\$107	\$107	
1	COH-A-67.39	Change of Height Kit addition, 67H to 39H	\$145	\$145	
1	DR67	Draw Rod, For 67H Panel	\$18	\$18	
1	2WCP67	2 Way Connector-90 Degrees, 67H	\$137	\$137	
1	BPE	Base Power Entry, Angle Elbow	\$291	\$291	
1	RECP4.I	Receptacle-Line I	\$29	\$29	
1	RECP4.II	Receptacle-Line II	\$29	\$29	
1	RWS2436	Worksurface, 24"D x 36"W	\$266	\$266	
1	RWS2466	Worksurface, 24"D x 66"W	\$496	\$496	
1	TIE	Tie Plate	\$16	\$16	
2	CANT18	Cantilever-Pair, for 24"D WS	\$126	\$252	
1	TB1830	Tackboard, 18"H x 30"W	\$177	\$177	
1	TB36	Tool Bar, 36W, Black	\$95	\$95	
1	FPT	Flat Paper Tray, 10"W x 12"D x 3"H	\$78	\$78	
1	VTT	Vertical Triple Tray 12"W x12"D x11"H	\$95	\$95	
2	LED.20	LED Tasklight 20"W	\$221	\$442	
1	LPFU1330	Value Bin, Locking, Painted Flipper Door Unit-30W, 15.5"H x 30"W x 12.5"D	\$376	\$376	
1	LPFU1336	Value Bin, Locking, Painted Flipper Door Unit-36W, 15.5"H x 36"W x 12.5"D	\$406	\$406	
1	FLFSQP-2-36-MET	2 Drawer Lateral File, Value, with counterweight, 27"H x 36"W x 20"D	\$1,504	\$1,504	
1	WL A338	Cupboard Wardrobe Tower, Domestic, 39.875"H x 23.5"W x 23.5"D, 2 box/1 file drawer, 13"H cupboard, Closet on Right	\$2,452	\$2,452	
1	CYL S8P3	Low Storage Credenza, Laminate top w/ ganging kit, (1) 42"W 2 drawer cabinet θ (1) 30"W open shelf, 72"Wx 20"D x 22-1/4"H , Domestic	\$3,575	\$3,575	
1	NSLP 2042	Cushion for Low Storage, Domestic, 42"W x20"D x1"H	\$555	\$555	
1	FLTS	Floating Top Support, 2.5" x 1.125"D x 5.5"H, Set of (2) Legs, Domestic	\$201	\$201 \$201	
1	FC 1931	Laminate Top for 30"W Lateral File, 30"W x 18.25"D	\$525	\$525	
1	FC 1937	Laminate Top for 36"W Lateral File, 36"W x 18.25"D	\$586	\$586	
		Grand Total	\$1	6,144	