FINISH SELECTIONS LAMINATES | FABRICS | METAL FINISHES





JANUARY 2019

FINISHES

Please visit the Segmented Systems Mfg. website for current standard finishes.

CONSTRUCTION – SPECIFICATIONS

All items are produced to price list specifications unless otherwise advised. All dimensions shown are approximate. The manufacturer reserves the right to make modifications and/or improvements without prior notice.

FABRIC APPLICATION

Unless otherwise specified, fabric will be applied with the same orientation as it appears on our fabric cards and website. For example, if a pattern runs horizontally in our marketing materials, it will be applied horizontally in our manufacturing process.

Segmented Systems Mfg. is not responsible for charges associated with replacement of products due to incorrect specifications.

DIRECTIONAL LAMINATE

Laminate is typically applied with the direction of grain as follows:

- The grain runs in the direction of the back edge of corner worksurfaces (not diagonally).
- The grain runs along the length of rectangular worksurfaces.
- The grain runs vertically on support panels having widths narrower than 60" and horizontally for longer widths.

CUSTOMER'S OWN MATERIAL (COM)

Contact us regarding the use of non-standard or COM materials. Special instructions for handling the material (pattern, directional fabric, correct side of reversible fabric, etc.) must be submitted in writing prior to fabric delivery. In the absence of special instructions, we reserve the right to use our own judgment. We reserve the right to reject any covering which, in our opinion, is unsuitable for our fabricating purposes. However, in no instance shall we be held responsible for unsatisfactory results due to use of Customer's Own Material.



TABLE OF CONTENTS

	DESCRIPTION	Page
Laminates & Edges	Standard Formica	4-9
	Standard Wilsonart	10-15
	Laminates & Edges for Domestic Storage Drawer Fronts	16
	Standard 3MM PVC Edges	17
Fabrics	Standard Burch	18-31
	Standard CF Stinson	32
	Standard CF Stinson Upholstery Fabrics	33
	Standard Guilford of Maine	34-44
Metal Finishes	Standard Panel & Storage Paint Colors	45
	Standard Table Base Paint Colors	46
	Standard Domestic Storage Paint Colors	47-48
Documents	Standard Laminate Finishes	49
	Standard Fabric Selection List	50









Oiled Olivewood	Otter	Oyster Gray	Paloma Bisque	Paloma Dark Gray
Delares Delar	Deed	Dener Wasellins	DensilWard	Disele d Dahus Dan
Paloma Polar Platinum	Pearl Portico Marble	Pecan Woodline	Pencil Wood	Planked Deluxe Pear
Rolled Steel	Sail White Oxide	Salvage Planked Elm	Sand Crystall	Sand Stone
Sarum Duotex	Sarum Grey	Sarum Twill	Select Cherry	Shoji Screen
















LAMINATES & EDGES FOR DOMESTIC STORAGE DRAWER FRONTS


Ambieure Wilsite	Deize Nahula	Black	Prinkton Walnut
Antique White	Beige Nebula	Black	Brighton Walnut
Antique White	Beige Nebula	Black	Brighton Walnut
Canyon Zephyr	Designer White	Desert Zephyr	Fashion Grey
Shadow	Designer White	Desert Zephyr	Fashion Grey
Fusion Maple	Grey Nebula	Grey Mesh	Monticello Maple
Fusion Maple	Grey Nebula	Grey Mesh	Monticello Maple
Pepperdust	Silicon	Steel Mesh	Titanium
Pepperdust	Pepperdust	Steel Mesh	Platinum
Wild Cherry	Windsor Mahogany		
Wild Cherry	Windsor Mahogany		

STANDARD 3MM PVC EDGES


Black	Grey		Wallaby
Cafelle	Linen		Storm
Charcoal	Natural Almond	3 C	Wild Cherry
Coffee Bean	Pepperdust		Medium Tone (HM)
Designer White	Putty		Frosty White
Dove Grey	River Cherry		Fusion Maple
Fashion Grey	Shadow		Harvest Maple

Axis







Columbus Citrus Fog Khaki Midnight Silver Stone Straw Comet Nightshadow Overcast Sandshell Taupe Contour Almond Coffee Fawn Ivory Linen Metal Mist Parchment Smoke Stone Twig



















Tier





STANDARD FABRICS-CF STINSON



Bryant Park



New Hempstead



STANDARD FABRICS-GUILFORD OF MAINE



STANDARD FABRICS-GUILFORD OF MAINE



Axiom


Bix

Bailey










Lido




Cement Dove Elephant Fern Lemon Zest White Linen Mist Grey Whisper Cement Cloud Latte Linen Sea Sky Straw Sand

Strata

Pursuit



Tweed




Whisper



PANEL & STORAGE PAINT COLORS

Standard Panel Trim, Base Cover & Value Storage Colors



Non-Standard Premium Panel Trim Colors




Adjustable Height Base Colors-Value



STANDARD TABLE BASE PAINT COLORS



STANDARD DOMESTIC STORAGE PAINT COLORS



STANDARD DOMESTIC STORAGE PAINT COLORS

Muslin Allsteel	Parchment Allsteel	Platinum Metallic Allsteel	Fossil Allsteel	Greytone Haworth	Grout Textured Haworth
Putty Haworth	Silver Metallic Haworth	Smoke Haworth	Silver Metallic Herman Miller	Soft White Herman Miller	Warm Grey Neutral Herman Miller
White Textured Enhanced Herman Miller	Innertone Light Herman Miller	Medium Grey Knoll	Medium Metallic Grey Knoll	Sandstone Knoll	Silver Metallic Knoll
Soft Grey Knoll	Bright White Textured Knoll	Midnight Textured Steelcase	Milk Steelcase	Platinum Metallic Steelcase	Sterling Metallic Steelcase
Warm White	Nevada	Platinum Metallic	Satin Black	Silver Textured	Storm White Textured
Steelcase	Nevada Teknion	Platinum Metallic Teknion	Satin Black Teknion	Teknion	Storm white lextured Teknion

Standard Laminate Finishes

STANDARD LAMINATE SELECTIONS

Please note that the Laminate Selections shown thus far are only a selected few. Please use the following table in conjunction with the respective manufacturer's online resources to view a comprehensive list of available finishes.

The following is a complete list of the standard laminate selections offered through Segmented Systems Mfg. The current panel prices and worksurfaces includes all of these laminates in the following finish options.

Standard Laminate Finishes					
Laminate Manufacturer	Finish	Finish Name			
Formica	-43	Artisan			
	-58	Matte			
Wilsonart	-38	Fine Velvet			
	-60	Matte			

Excludes: Wilsonart® HD® and other specialty laminates

STANDARD FABRIC SELECTIONS

	Standard Fabric Selections	
Burch	CF Stinson	Guilford of Maine
Axis	Prime	Anchorage
Century		Axiom
Chain Link		Bailey
Coalition		Birdseye
Collaborate		Bix
Collective		Desert Dune
Columbus		Digit
Comet		Groove
Contour		Hatchet
Corridor		Intermix
Cusp		Lido
Cycle		Parameter
Dream		Pursuit
Fine Point		Strata
Flip		Synopsis
Foundation		Theory
Glade		Tweed
Glitz		Whisper
Hinge		
Matchsticks		
Midway		
Milkyway		
Pinpoint		
Prime Time		
Scatter		
Shine		
Starburst		
Terra		
Tier		
Timber		
Toy Poodle		
Traction		
Trail		
Unison		
Zenith		

CONTACT

5225 Joerns Drive, Stevens Point, WI 54481 715-345-9800 www.SegmentedSystemsMfg.com

